Appealing a Parking Citation (Level One Appeal & Level Two Appeal)

Overview

UWF Parking Services issues tickets to ensure that students, staff, and visitors have access to the parking spaces they need and pay for, to provide consistent enforcement of all parking rules and regulations, and to maintain an equitable parking system for all members of the university community.

However, Parking Services realizes that some citations need to be addressed, discussed, defended, and in some cases rescinded, because of errors made by the student patrolers or the extenuating circumstances of the one being ticketed. So, in accordance with UWF Reg 5.001 Parking and Registration regulations, anyone wishing to appeal a parking ticket must file a Level One Appeal online within seven calendar days of issuance of the citation. Be sure to have your ticket handy before appealing.

To maximize the chances of success for your appeal, make sure you provide specific factual information that supports why the ticket should be voided. Although extenuating circumstances may infrequently be the basis for a successful appeal, disregarding UWF parking policies usually leads to an upheld citation

Keep in mind that a Level One Appeal is heard by the Parking Services Manager, that a Level One Appeal aims to correct only obvious issuance errors, and that all rejected Level One Appeals are automatically forwarded to the Parking Violations Appeal Board (PVAB) for a Level Two Appeal.

Instructions

Level One Appeal

Step 1

Log on to My.UWF.edu. Your MyUWF Desktop should appear.

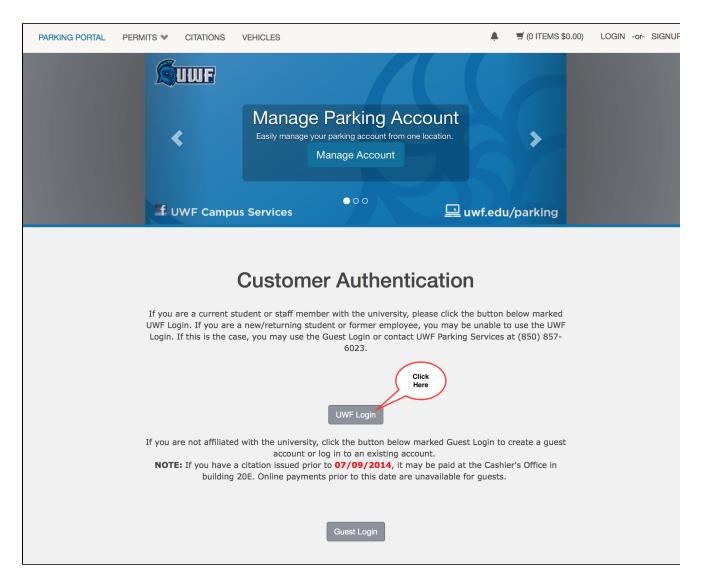
Locate the search bar across the top of the window. Type the word "parking" and click the 'Search" button.

Click the "Parking Transaction Portal" app.



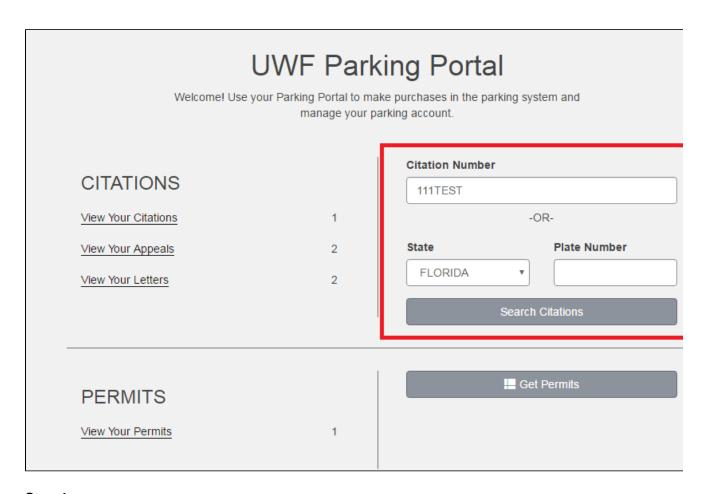
Step 2

Click the 'UWF Login" button if you are a current student, faculty, or staff at UWF.



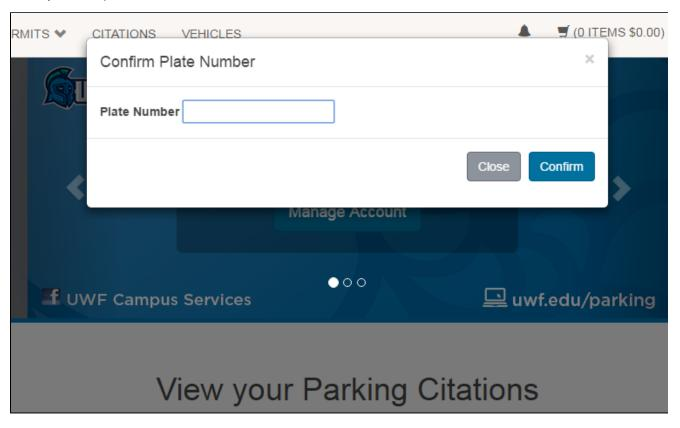
Step 3

You are now on the "Manage Parking Account" main portal page. Click on the "View Your Citations" link. OR, enter your citation number, the state and Plate Number of your license plate. And then click the "Search Citations" button.



Step 4

Confirm your license plate number and click the "Confirm" button.



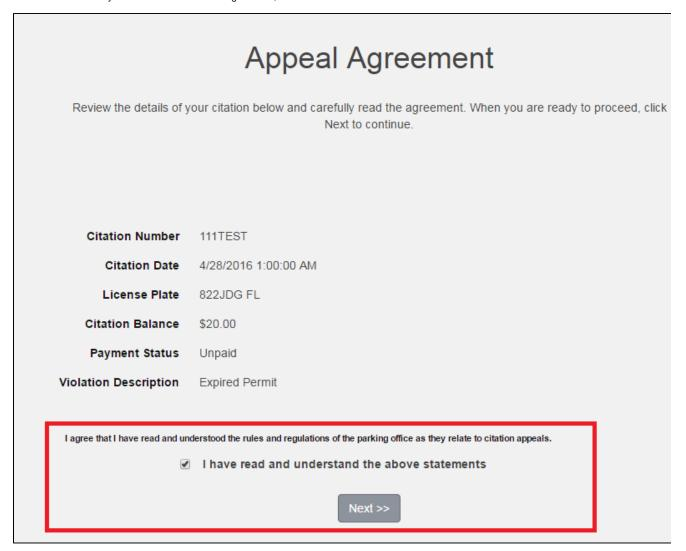
Step 5

If you choose to appeal a citation, click the "Appeal" button on the "View your Parking Citations" screen.



Step 6

Review the details of your Citation and read the agreement, then click the "Next" button.



Step 7

Complete the Appeal Details form and click the "Submit" button. When you click "Submit", your appeal will be sent to UWF Parking Services, and a copy of your appeal should be sent to the e-mail address you provided. UWF Parking Services will post all decisions regarding appeals in Building 91 and in the Parking Transaction Portal (accessed from MyUWF) within seven calendar days.

Appeal Details

Email
fake@notathing.com * * Add
Mailing Address
0091 0103 Pensacola ▼ * Add
Home Phone
8005555555
Business Phone
800555556
Cell Phone
Cell Phone 8005555557 Appeal Reason (10 - 500 characters) *
800555557
800555557 Appeal Reason (10 - 500 characters) *
Appeal Reason (10 - 500 characters) * Appeal goes here.
Appeal Reason (10 - 500 characters) Appeal goes here. 482 characters left
Appeal Reason (10 - 500 characters) Appeal goes here. 482 characters left Attachment 1 Choose File No file chosen Attachment 2
Appeal Reason (10 - 500 characters) Appeal goes here. 482 characters left Attachment 1 Choose File No file chosen Attachment 2 Choose File No file chosen
Appeal Reason (10 - 500 characters) Appeal goes here. 482 characters left Attachment 1 Choose File No file chosen Attachment 2

Step 8

Print your Appeal Receipt for your records by clicking the "Print Receipt" button.

Appeal Receipt

Please print the receipt below for your records.

Appeal Number 7246

Citation Number 111TEST

Issue Date 4/28/2016 1:00:00 AM

Current Date/Time 04/28/2016 01:52:59 PM

Violation Description Expired Permit

Citation Balance \$20.00

Payment Status Appeal Balance Due

Appeal Reason Appeal goes here.

Print Receipt

Level Two Appeal

Requests for Level Two appeals must be made via email within 7 days of the Level One decision. The date, time, and location of PVAB meetings at which the appeals are heard will be displayed on a list in Building 91 and in the Parking Transaction Portal (accessed from MyUWF).

To maximize the chances of success for your appeal, make sure you provide specific factual information that supports why the ticket should be voided. Although extenuating circumstances may infrequently be the basis for a successful appeal, disregarding UWF parking policies usually leads to an upheld citation.

Keep in mind that the hearings for Level Two Appeals take place whether the complainant is present or not, and that the PVAB's decision is final and binding.

FAQs

Once you are in the Parking Transaction Portal, click "View Your Appeals" to see all appeals your have submitted.

